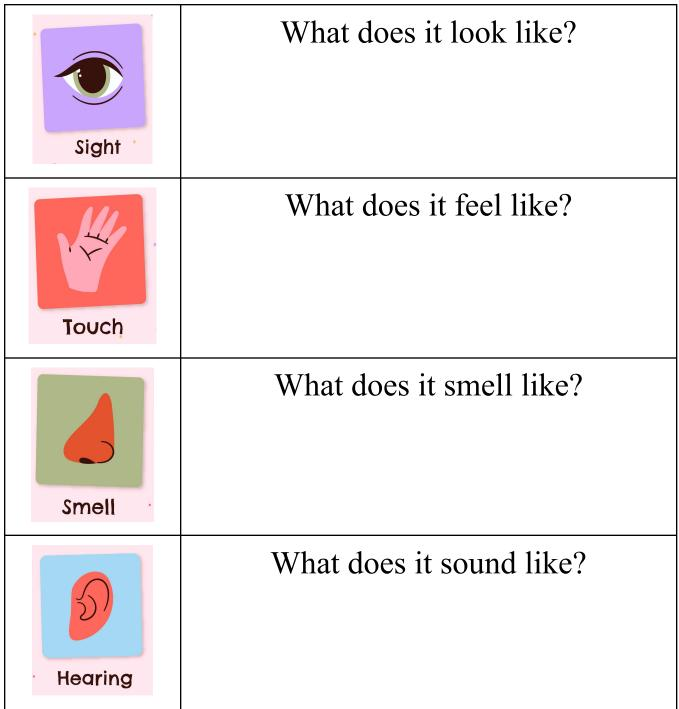
Physical Properties Activity Bag

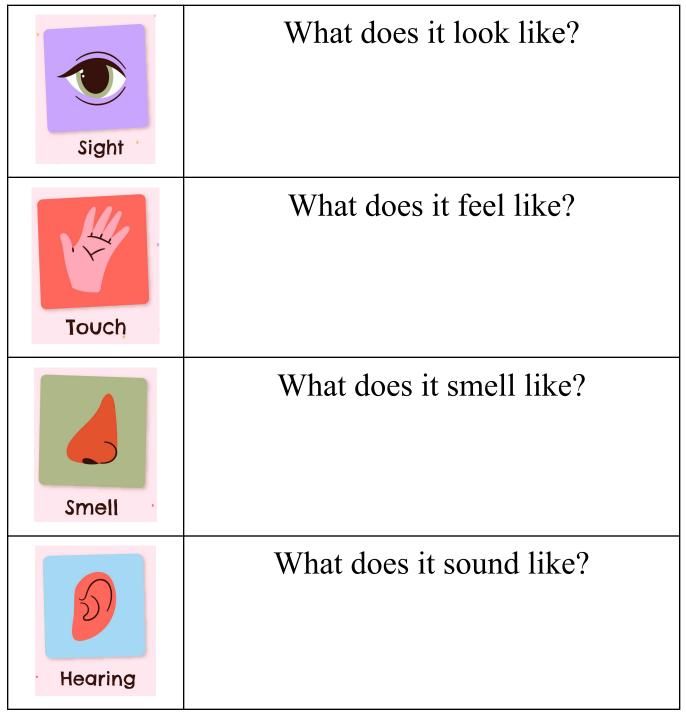
Observation: Student Activity Sheet

Part 1: Craft Stick and Penny

- 1. Take out the craft stick.
- 2. Observe it with four senses. You will not taste it.



- 3. Put the craft stick back.
- 4. Take out the penny.
- 5. Observe it with four senses. You will not taste it.



Part 2: Comparing the Craft Stick and Penny

Alike	Different

5. The craft stick and the

penny are both

6. One way the craft stick

is different is

© CIBL 2023, Version 1-2023 Can be duplicated for classroom or workshop use.

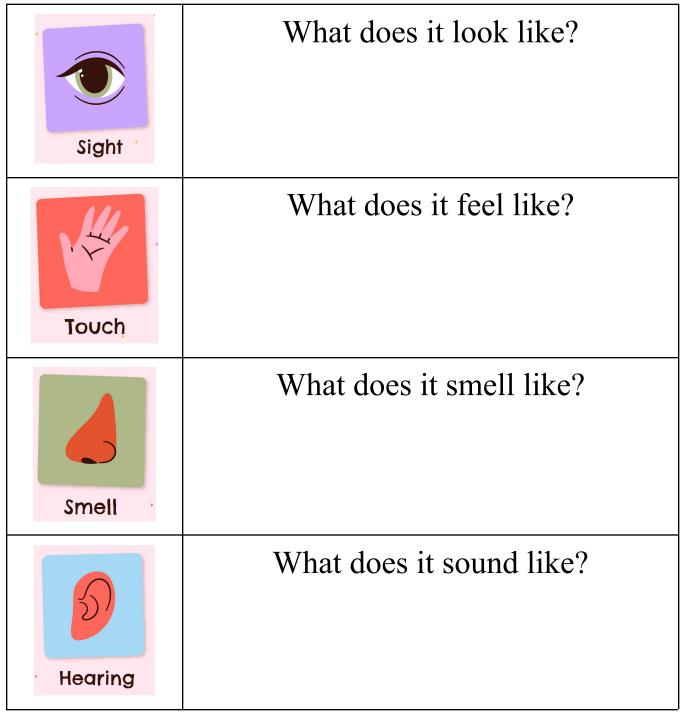
.

Part 3. Other Objects

1. Choose a new object. What is your object?

My object is

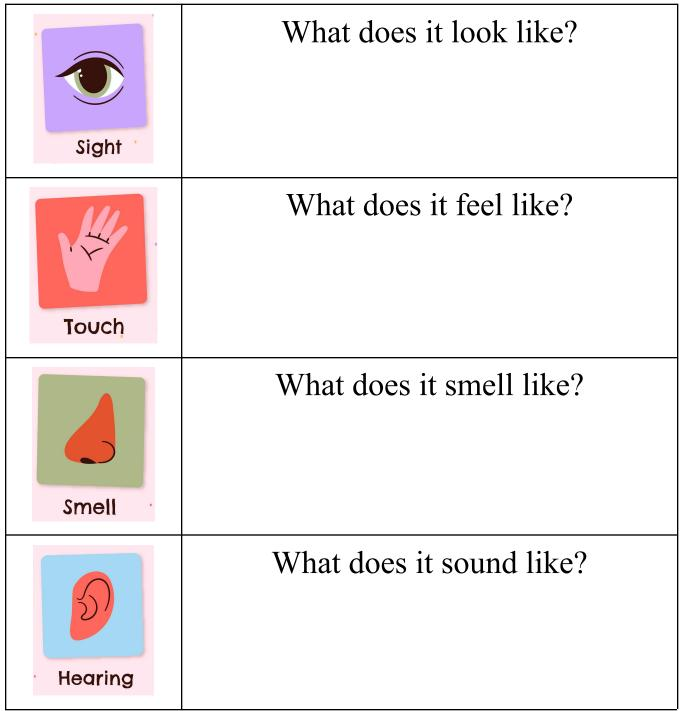
2. Observe it with four senses. You will not taste it.



- 3. Put the object back.
- 4. Choose a new object. What is your object?

My object is

5. Observe it with four senses. You will not taste it.



- 6. Put the object back.
- 7. Choose a new object. What is your object?

My object is

8. Observe it with four senses. You will not taste it.

